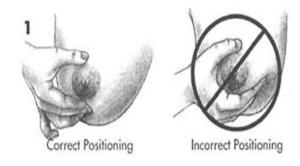
Expressing milk by hand 用手擠母乳的方法

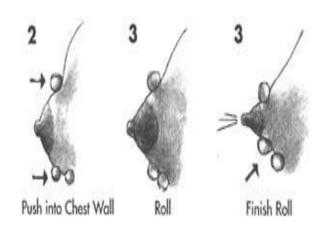
★Wash your hands, relax, massage and stroke each breast.



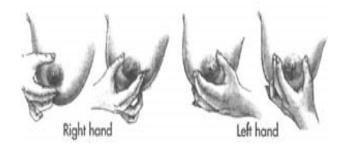
★Place your hand on one breast at the edge of the areola, with the thumb above and other fingers below the areola. Press toward the chest, move your thumb and fingers toward each other

compressing the breast, and then move your hand back toward the nipple in a 'milking' action .Repeat these actions in a rhythm.





- ★Move your hand to reach all part of each breast. Return to the first breast and then the second, continuing 20 minutes or longer on each breast or until enough milk has been expressed.
- ★To express a lot of milk, use the above actions on each breast until the flow decreases. To express a small amount of milk, spend only a few minutes on each breast.





Expressing milk by hand

用手擠母乳的方法 (英文版)

For inquiries: Chung Shan Hospital

Tel: (02) 2708-1166 OBS ward Ext.: 2000

95.06 制、112.05 修

圖片摘自國健署

Modern Medicine Traditional Care